

# Technical data sheet Throughbeam photoelectric sensor receiver

Part no.: 50140164

LE412BL2.1/PX-M12

# For Illustration purposes only

# Contents

- Technical data
- Dimensioned drawings
- Electrical connection
- Operation and display
- Suitable transmitters
- Part number code
- Notes
- Accessories













# **Technical data**



## Basic data

Series	412B
Operating principle	Throughbeam principle
Device type	Receiver

## **Optical data**

•	
Operating range	0 50 m
Operating range	Guaranteed operating range
Operating range limit	Typical operating range
Operating range limit	0 50 m
Max. laser power	0.001 W
Pulse duration	4.6 µs

## **Electrical data**

Protective circuit	Polarity reversal protection
	Short circuit protected

## Performance data

Supply voltage U <sub>B</sub>	10 36 V, DC, Incl. residual ripple
Residual ripple	0 20 %, From U <sub>B</sub>
Open-circuit current	0 10 mA

# Outputs

Number of digital switching outputs	1 Piece(s)
-------------------------------------	------------

Switching or	utputs
--------------	--------

Voltage type	DC
Switching current, max.	200 mA

# Switching output 1

Assignment	Connection 1, pin 4
Switching element	Transistor, PNP
Switching principle	Dark switching

# Time behavior

Switching frequency	5,000 Hz
Response time	0.1 ms
Readiness delay	20 ms

# Connection

Connection 1	
Function	Signal OUT
	Voltage supply
Type of connection	Connector
Thread size	M12
Туре	Male
Material	Metal
No. of pins	4 -pin
Encoding	A-coded

## Mechanical data

Thread size	M12 x 1 mm
Dimension (Ø x L)	12 mm x 60 mm
Housing material	Stainless steel
Stainless steel housing	V2A
Lens cover material	Glass
Net weight	32 g
Housing color	Silver

# **Operation and display**

Type of display	LED
Number of LEDs	2 Piece(s)
Operational controls	270° potentiometer
Function of the operational control	Sensitivity adjustment

## **Environmental data**

Ambient temperatur	e. operation	-10	50 °C

#### Certifications

Degree of protection	IP 67
Protection class	III
Certifications	c UL US
Standards applied	IEC 60947-5-2

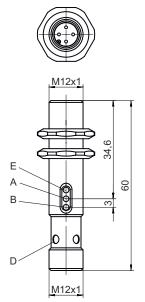
## Classification

Customs tariff number	85365019
ECLASS 5.1.4	27270901
ECLASS 8.0	27270901
ECLASS 9.0	27270901
ECLASS 10.0	27270901
ECLASS 11.0	27270901
ECLASS 12.0	27270901
ECLASS 13.0	27270901
ECLASS 14.0	27270901
ETIM 5.0	EC002716
ETIM 6.0	EC002716
ETIM 7.0	EC002716
ETIM 8.0	EC002716
ETIM 9.0	EC002716

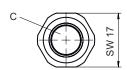
# **Dimensioned drawings**



All dimensions in millimeters



- Green LED
- Yellow LED
- Optical axis
- Yellow LED
- Potentiometer

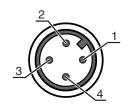


# **Electrical connection**

# **Connection 1**

Function	Signal OUT
	Voltage supply
Type of connection	Connector
Thread size	M12
Туре	Male
Material	Metal
No. of pins	4 -pin
Encoding	A-coded

Pin	Pin assignment
1	V+
2	n.c.
3	GND
4	OUT 1



# **Operation and display**

LED	Display	Meaning
1	Green, continuous light	Function reserve
2	Yellow, continuous light	Switching output/switching state active

# Suitable transmitters



	Part no.	Designation	Article	Description
TES S	50140160	LS412BL2/DX-M12	Throughbeam photoelectric sensor transmitter	Special version: Deactivation input Operating range limit: 0 50 m Light source: Laser, Red Supply voltage: DC Deactivation inputs: 1 Piece(s) Connection: Connector, M12, Metal, 4 -pin

# Part number code

Part designation: AAA412BGG.H/ii-K

AAA412B	Operating principle / construction LS412B: Throughbeam photoelectric sensor transmitter LE412B: Throughbeam photoelectric sensor receiver ET412B: Energetic diffuse reflection sensor PRK412B: Retro-reflective photoelectric sensor with polarization filter
GG	Light source n/a: LED L2: laser class 2
Н	Operating range adjustment 1: 270° potentiometer
ii	Switching output / function / OUT1OUT2 (OUT1 = pin 4, OUT2 = pin 2) 2: NPN transistor output, light switching N: NPN transistor output, dark switching 4: PNP transistor output, light switching P: PNP transistor output, dark switching D: Deactivation input (deactivation with low signal) X: pin not used
К	Electrical connection n/a: cable, standard length 2000 mm, 3-wire

# M12: M12 connector, 4-pin (plug)



♣ A list with all available device types can be found on the Leuze website at www.leuze.com.

# **Notes**



Note

# Observe intended use!



- $\ ^{\mbox{\tiny $b$}}\ \mbox{This product is not a safety sensor and is not intended as personnel protection.}$
- \$ Only use the product in accordance with its intended use.

# Notes





# ATTENTION! LASER RADIATION - CLASS 2 LASER PRODUCT



#### Do not stare into beam!

The device satisfies the requirements of IEC 60825-1:2007 (EN 60825-1:2007) safety regulations for a product of laser class 2 as well as the U.S. 21 CFR 1040.10 regulations with deviations corresponding to Laser Notice No. 50 from June 24, 2007.

- 🔖 Never look directly into the laser beam or in the direction of reflected laser beams! If you look into the beam path over a longer time period, there is a risk of injury to the retina.
- ♥ Do not point the laser beam of the device at persons!
- 🔖 Interrupt the laser beam using a non-transparent, non-reflective object if the laser beam is accidentally directed towards a person.
- When mounting and aligning the device, avoid reflections of the laser beam off reflective surfaces!
- by CAUTION! Use of controls or adjustments or performance of procedures other than specified herein may result in hazardous light exposure.
- b Observe the applicable statutory and local laser protection regulations.
- The device must not be tampered with and must not be changed in any way. There are no user-serviceable parts inside the device. Repairs must only be performed by Leuze electronic GmbH + Co. KG.

# **Accessories**

# Connection technology - Connection cables

	Part no.	Designation	Article	Description
W D	50130652	KD U-M12-4A-V1- 050	Connection cable	Connection 1: Connector, M12, Axial, Female, A-coded, 4 -pin Connector, LED: No Connection 2: Open end Shielded: No Cable length: 5.000 mm Sheathing material: PVC
W D	50130690	KD U-M12-4W-V1- 050	Connection cable	Connection 1: Connector, M12, Angled, Female, A-coded, 4 -pin Connector, LED: No Connection 2: Open end Shielded: No Cable length: 5.000 mm Sheathing material: PVC

# Mounting technology - Mounting brackets

	Part no.	Designation	Article	Description
Q	50113549	BT D12M.5	Mounting bracket	Diameter, inner: 12 mm Design of mounting device: Angle, L-shape Fastening, at system: Through-hole mounting Mounting bracket, at device: Screw type Type of mounting device: Rigid Material: Stainless steel





🔖 A list with all available accessories can be found on the Leuze website in the Download tab of the article detailed page.