

Technical data sheet Diffuse sensor with background suppression

Part no.: 50129382

HT3C.S/4P-200-M8



Contents

- Technical data
- Dimensioned drawings
- Electrical connection
- Diagrams
- Operation and display
- Part number code
- Notes
- Further information
- Accessories













Technical data



Basic data

| Series | 3C |
|---------------------|---|
| Operating principle | Diffuse reflection principle with back- ground suppression |
| Application | Detection of small parts |
| Special version | |

Optical data

| Black-white error | < 10% up to 100 mm |
|----------------------------|--------------------------------------|
| Operating range | Guaranteed operating range |
| Operating range, white 90% | 0.005 0.2 m |
| Operating range, gray 18% | 0.01 0.15 m |
| Operating range, black 6% | 0.015 0.12 m |
| Operating range limit | Typical operating range |
| Operating range limit | 0.005 0.2 m |
| Adjustment range | 15 200 mm |
| Light source | LED, Red |
| Wavelength | 650 nm |
| Transmitted-signal shape | Pulsed |
| LED group | Exempt group (in acc. with EN 62471) |
| | |

Electrical data

| Protective circuit | Polarity reversal protection |
|--------------------|------------------------------|
| | Short circuit protected |

Performance data

10 ... 30 V, DC, Incl. residual ripple Supply voltage U_B Residual ripple 0 ... 15 %, From U_B Open-circuit current 0 ... 15 mA

Outputs

Number of digital switching outputs 2 Piece(s)

Switching outputs

| Voltage type | DC |
|-------------------------|-----------------------------|
| Switching current, max. | 100 mA |
| Switching voltage | high: ≥(U _B -2V) |
| | low: ≤ 2 V |

Switching output 1

| Assignment | Connection 1, pin 4 |
|---------------------|---------------------|
| Switching element | Transistor, PNP |
| Switching principle | Light switching |

Switching output 2

| Assignment | Connection 1, pin 2 | |
|---------------------|---------------------|--|
| Switching element | Transistor, PNP | |
| Switching principle | Dark switching | |
| | | |

Time behavior

| Switching frequency | 1,000 Hz | |
|---------------------|----------|--|
| Response time | 0.5 ms | |
| Readiness delay | 300 ms | |
| Response litter | 166 us | |

| Connectio | n 1 |
|-----------|-----|
| | |

| Function | Signal OUT |
|--------------------|----------------------|
| | Voltage supply |
| Type of connection | Cable with connector |
| Cable length | 200 mm |
| Sheathing material | PUR |
| Cable color | Black |
| Wire cross section | 0.2 mm ² |
| Thread size | M8 |
| Туре | Male |
| Material | Metal |
| No. of pins | 4 -pin |

Mechanical data

| Dimension (W x H x L) | 11.4 mm x 34.2 mm x 18.3 mm |
|----------------------------|------------------------------|
| Housing material | Plastic |
| Plastic housing | PC-ABS |
| Lens cover material | Plastic / PMMA |
| Net weight | 20 g |
| Housing color | Red |
| Type of fastening | Through-hole mounting |
| | Via optional mounting device |
| Compatibility of materials | ECOLAB |
| | |

Operation and display

| Type of display | LED |
|-------------------------------------|-------------------------|
| Number of LEDs | 2 Piece(s) |
| Operational controls | Multiturn potentiometer |
| Function of the operational control | Range adjustment |

Environmental data

| Ambient temperature, operation | -40 60 °C | |
|--------------------------------|-----------|--|
| Ambient temperature, storage | -40 70 °C | |

Certifications

| Degree of protection | IP 67 |
|----------------------|---------------|
| | IP 69K |
| Protection class | III |
| Certifications | c UL US |
| Standards applied | IEC 60947-5-2 |

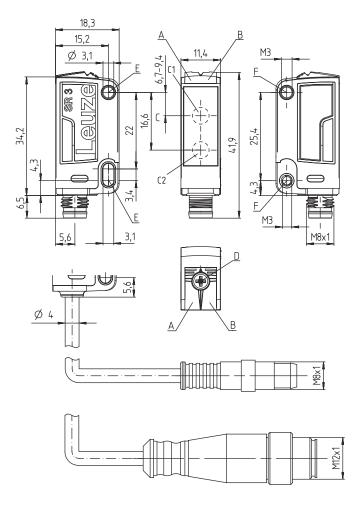
Classification

| Customs tariff number | 85365019 |
|-----------------------|----------|
| ECLASS 5.1.4 | 27270904 |
| ECLASS 8.0 | 27270904 |
| ECLASS 9.0 | 27270904 |
| ECLASS 10.0 | 27270904 |
| ECLASS 11.0 | 27270904 |
| ECLASS 12.0 | 27270903 |
| ECLASS 13.0 | 27270903 |
| ETIM 5.0 | EC002719 |
| ETIM 6.0 | EC002719 |
| ETIM 7.0 | EC002719 |
| ETIM 8.0 | EC002719 |
| ETIM 9.0 | EC002719 |

Dimensioned drawings

Leuze

All dimensions in millimeters



- A Green LED
- B Yellow LED
- C Optical axis
- C1 Receiver
- C2 Transmitter
- D Multiturn potentiometer
- E Mounting sleeve (standard)
- F Threaded sleeve (3C.B series)

Electrical connection

Connection 1

| Function | Signal OUT | |
|--------------------|----------------------|--|
| | Voltage supply | |
| Type of connection | Cable with connector | |
| Cable length | 200 mm | |
| Sheathing material | PUR | |
| Cable color | Black | |
| Wire cross section | 0.2 mm ² | |
| Thread size | M8 | |
| Туре | Male | |
| Material | Metal | |
| No. of pins | 4 -pin | |
| | | |

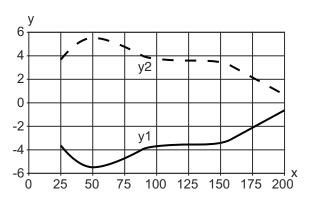
| Pin | Pin assignment |
|-----|----------------|
| 1 | V+ |
| 2 | OUT 2 |
| 3 | GND |
| 4 | OUT 1 |



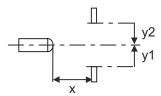
Diagrams



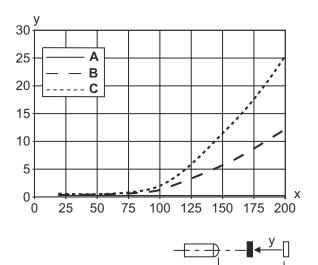
Typ. response behavior (white 90%)



- Distance [mm]
- Misalignment [mm]



Typ. black/white behavior



- Range [mm]
- Reduction of range [mm]
- White 90%
- Gray 18%
- Black 6%

Operation and display

| LED | Display | Meaning |
|-----|--------------------------|-----------------------|
| 1 | Green, continuous light | Operational readiness |
| 2 | Yellow, continuous light | Object detected |

info@leuze.com • www.leuze.com

Part number code



Part designation: AAA 3C d EE-f.GG H/i J-K

| AAA3C | Operating principle / construction HT3C: Diffuse reflection sensor with background suppression LS3C: Throughbeam photoelectric sensor transmitter LE3C: Throughbeam photoelectric sensor receiver PRK3C: Retro-reflective photoelectric sensor with polarization filter ODT3C: Distance diffuse sensor with background suppression |
|-------|---|
| d | Light type n/a: red light I: infrared light |
| EE | Light source n/a: LED L1: laser class 1 L2: laser class 2 |
| f | Preset range (optional) n/a: operating range acc. to data sheet xxxF: Preset range [mm] 2M: operating range of 2 meters |
| GG | Equipment n/a: standard A: Autocollimation principle (single lens) for positioning tasks B: Housing model with two M3 threaded sleeves, brass F: Permanently set range L: Long light spot S: small light spot T: autocollimation principle (single lens) for highly transparent bottles without tracking TT: autocollimation principle (single lens) for highly transparent bottles with tracking V: V-optics XL: Extra long light spot X: extended model HF: Suppression of HF illumination (LED) |
| н | Operating range adjustment n/a with HT: range adjustable via 8-turn potentiometer n/a with retro-reflective photoelectric sensors (PRK): operating range not adjustable 1: 270° potentiometer 3: teach-in via button 6: auto-teach |
| i | Switching output/function OUT 1/IN: Pin 4 or black conductor 2: NPN transistor output, light switching N: NPN transistor output, dark switching 4: PNP transistor output, light switching P: PNP transistor output, dark switching 6: push-pull switching output, PNP light switching, NPN dark switching G: Push-pull switching output, PNP dark switching, NPN light switching L: IO-Link interface (SIO mode: PNP light switching, NPN dark switching) 8: activation input (activation with high signal) X: pin not used 1: IO-Link / light switching (NPN) / dark switching (PNP) |
| J | Switching output / function OUT 2/IN: pin 2 or white conductor 2: NPN transistor output, light switching N: NPN transistor output, dark switching 4: PNP transistor output, light switching P: PNP transistor output, dark switching 6: push-pull switching output, PNP light switching, NPN dark switching G: Push-pull switching output, PNP dark switching, NPN light switching W: warning output X: pin not used 8: activation input (activation with high signal) 9: deactivation input (deactivation with high signal) T: teach-in via cable |
| К | Electrical connection n/a: cable, standard length 2000 mm, 4-wire 5000: cable, standard length 5000 mm, 4-wire M8: M8 connector, 4-pin (plug) M8.3: M8 connector, 3-pin (plug) 200-M8: cable, length 200 mm with M8 connector, 4-pin, axial (plug) 200-M3: cable, length 200 mm with M8 connector, 3-pin, axial (plug) 200-M12: cable, length 200 mm with M12 connector, 4-pin, axial (plug) |



☼ A list with all available device types can be found on the Leuze website at www.leuze.com.

200-M12: cable, length 200 mm with M12 connector, 4-pin, axial (plug)

We reserve the right to make technical changes

Notes





Observe intended use!



- \$ This product is not a safety sensor and is not intended as personnel protection.
- \$ The product may only be put into operation by competent persons.
- Only use the product in accordance with its intended use.

For UL applications:



- 🔖 For UL applications, use is only permitted in Class 2 circuits in accordance with the NEC (National Electric Code).
- 🖖 These proximity switches shall be used with UL Listed Cable assemblies rated 30V, 0.5A min, in the field installation, or equivalent (categories: CYJV/ CYJV7 or PVVA/PVVA7)

Further information

- Light source: Average life expectancy 100,000 h at an ambient temperature of 25 °C
- Response time: For short decay times, an ohmic load of approx. 5kOhm is recommended
- Sum of the output currents for both outputs, 50 mA for ambient temperatures > 40 °C

Accessories

Connection technology - Connection cables

| | Part no. | Designation | Article | Description |
|---|----------|-------------------|------------------|--|
| V | 50130850 | KD U-M8-4A-V1-050 | Connection cable | Connection 1: Connector, M8, Axial, Female, 4 -pin Connector, LED: No Connection 2: Open end Shielded: No Cable length: 5.000 mm Sheathing material: PVC |
| | 50130871 | KD U-M8-4W-V1-050 | Connection cable | Connection 1: Connector, M8, Angled, Female, 4 -pin Connector, LED: No Connection 2: Open end Shielded: No Cable length: 5.000 mm Sheathing material: PVC |

Mounting technology - Mounting brackets

| Part no. | Designation | Article | Description |
|----------|-------------|-----------------|--|
| 50060511 | BT 3 | Mounting device | Design of mounting device: Angle, L-shape Fastening, at system: Through-hole mounting Mounting bracket, at device: Screw type Type of mounting device: Rigid Material: Metal |

Accessories



Mounting technology - Rod mounts

| Part no. | Designation | Article | Description |
|----------|--------------|-----------------|--|
| 50117255 | BTU 200M-D12 | Mounting system | Design of mounting device: Mounting system Fastening, at system: For 12 mm rod, Sheet-metal mounting Mounting bracket, at device: Screw type, Suited for M3 screws Type of mounting device: Clampable, Adjustable, Turning, 360° Material: Metal |

Note



🔖 A list with all available accessories can be found on the Leuze website in the Download tab of the article detailed page.